

Project:	Date
Туре:	
Model#	

CDLH-N New Construction Housing

Commercial Housing

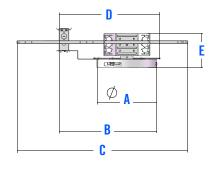
New Construction Architectural Housing

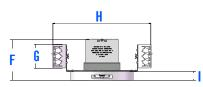
Heavy gauge die formed galvanized steel mounting frame. Attached to frame are vertically adjustable mounting brackets Frames equipped with galvanized junction box UL Listed for through wire applications. Junction boxes equipped with (2) $\frac{3}{4}$ " and (4) $\frac{1}{2}$ " conduit knockouts with pryout slots and removable access doors.

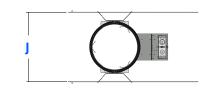
Products	Compatibility
CDLH-4-N	CDL4-19-XX-XXXXX
CDLH-6-N	CDL6-19-XX-XXXXX
CDLH-8-N	CDL8-19-XX-XXXXX
CDLH-10-N	CDL10-19-XX-XXXXX



For use with Architectural LED Retrofit Down lights







Housing Dimension	ons									
	A	В	C	D	E	F	G	Н	1	J
CDLH-4-N	4.81"	13.59"	27.2"	12.09"	5.42"	6.25"	3.54"	12.08"	1.33"	11.77"
CDLH-6-N	6.37"	13.6"	27.2"	12.13"	5.42"	6.25"	3.54"	12.12"	1.33"	12.12"
CDLH-8-N	7.71"	14.84"	27.2"	13.31"	5.42"	6.25"	3.54"	13.31"	1.33"	13.31"
CDLH-10-N	9.53"	16.12"	27.2"	16.12"	5.42"	6.25"	3.54"	14.99"	1.33"	14.62"

Enter configuration: / Example: CDL10-19-XX-XXXXX

11.05.2017 www.luminosoled.com

