
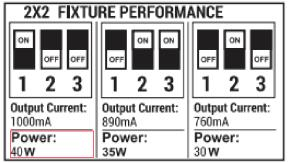


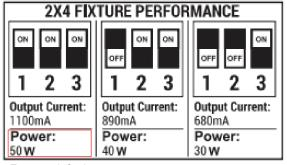
The LED current can be configured by choosing the correct configuration of the DIP switches. (see table below)



WATTAGE ADJUSTABLE



Factory default



Factory default